
Ex Vivo



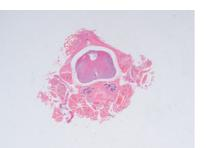
Tailor-made histology and imaging analysis



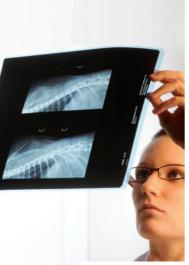


Ex Vivo

HISTOLOGY AND IMAGING ANALYSIS



- Histological and imagery services as an endpoint for *in vivo* analysis
- Ex-vivo analysis of your own sample



Our commitment: High-level of flexibility and responsiveness for your histological and imagery analysis

HISTOLOGY: HIGH QUALITY EXPERTISE IN HARD AND SOFT TISSUES

SAMPLES PREPARATION

• Paraffin, Resin and Frozen samples

SECTIONINGS

SLIDE STAINING

- Special stains
- Immunohistochemistry

SLIDE ANALYSIS

- Histomorphometry (microscopy)
- Microscopy, confocal microscopy and fluorescent imaging
- Pathological scoring

IMAGERY SERVICES: OUTSTANDING EQUIPMENT FOR OUALITATIVE AND QUANTITATIVE ANALYSIS

- DEXA analysis (Bone Mineral Density)
- Radiographical analysis
- Bioluminescence
- MicroCT analysis
 (Bone Microarchitecture Analysis)